

## HARRISONBURGIVA FRIENDLY BY NATURE

## BUDGET IN BRIEF ADOPTED FISCAL YEAR 2021-2022









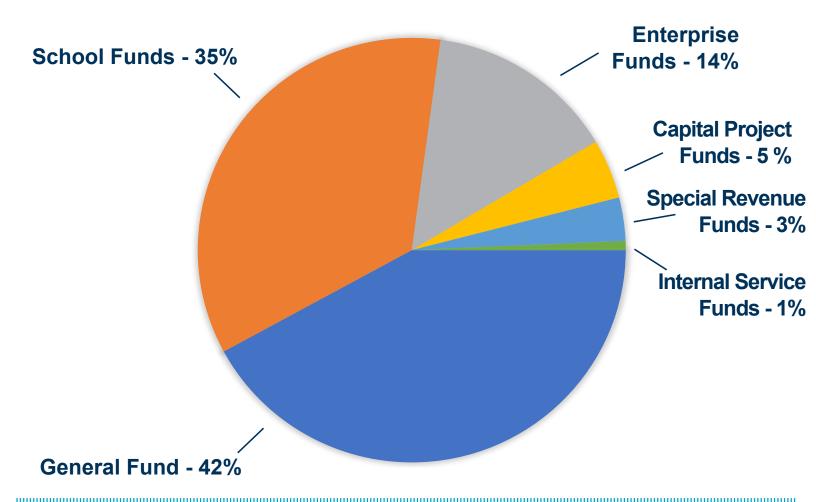




### **BUDGETING INTRODUCTORY INFORMATION**

The Fiscal Year 2021-2022 citywide budget amounts to \$294.9 million. The largest budget is the General Fund, which primarily funds police, fire, planning, parks and recreation services, and public works, as well as internal support functions. The second largest budget is the School Fund, which supports school administration, instruction, pupil transportation, maintenance, and technology.

The City expects to fund approximately \$13.3 million in capital projects, including Kids' Castle at Purcell Park, realignment of University Boulevard and continuation of the Eastern Raw Water Line.





The budget operates on a fiscal year, which runs July 1 through June 30.



Contact

Call the City Manager's Office at 540.432.7701

## **DEVELOPING THE CITY'S BUDGET**

Designing a city budget is one of the most important jobs of a city manager and the city council. It requires a great deal of effort, a lot of time, a careful ordering of priorities, consultation with the comprehensive plan and capital improvement plan, and considerable input from residents.

## BUDGET Challenges

The uncertainty of when COVID-19 impacts on our community will recede has made it difficult to move forward with confidence that pre-pandemic revenue numbers will return this fiscal year, and that our citizens will be in a better financial state than they experienced during the 2020-2021 fiscal year.

Due to that, it was staff's goal to balance the budget with no tax increases for core City services (a 4-cent tax increase approved this year is dedi-

cated solely for resumption of the second Harrisonburg high school project) or utility fee increases. That has required the use of fund balance to cover capital project expenses and to make up for lost revenue due to the pandemic. Meals & Lodging revenue, as well as Water & Sewer revenue, are at levels the City has not witnessed in many years and that has put increased pressure on capital funding and ensuring essential City services can continue unchanged.

Additionally, at the time this budget was prepared, City staff had still not received definitive information concerning the American Rescue Plan Act - both in terms of the amount of funding Harrisonburg will receive, when those funds will be eligible for use, and what regulations will be attached to that use.

As such, we must move cautiously as we seek to return focus to some projects that were postponed due to the pandemic and removed from the 2020-2021 fiscal year budget. While a small number of those projects have been added back to this budget, many remain on hold for the time being.





\$1.29 Million
Cost of Living Increase
City employees will receive a
3% COLA on July 1

2 New Positions
Housing Coordinator
Human Resources Generalist

\$1.1 Million Shenandoah Valley Conference Center

\$722,200
Increased debt service payments related to the HHS2 project

\$592,900
Increased contribution to Rockingham County for shared services

\$600,000
Contingency for vehicle & equipment replacement

\$287,100
Middle River Regional
Increase in Contributions

\$300,000 Kids' Castle Replacement

## THE CITY'S FUNDS

The accounts of the city are organized into funds. A fund is a group of related accounts used to control money marked for specific activities or objectives. By keeping revenue in its appropriate funds, the city is able to obey laws that require certain money to be spent on specific uses.

ALL FUNDS	FY22 ADOPTED BUDGET	INCREASE (DECREASE)	0 25 50 75 100 125 (Millions)
General	\$125,203,194	\$6,801,964	General Control of the Control of th
School	93,257,269	7,685,596	School
School Nutrition	4,728,200	185,020	Sewer
Emergency Comms. Center	8,691,484	838,936	Public Transportation
Community Develop. Block Grant	860,818	12,256	Water
<b>School Transportation</b>	4,784,222	633,459	General Capital Projects
General Capital Projects	9,132,217	9,132,217	Emergency Communication Center
Emergency Comm. Capital Projects	850,000	250,000	School Transportation
Water Capital Projects	2,004,908	(309,345)	School Nutrition
<b>Sewer Capital Projects</b>	-	(2,093,094)	Sanitation
Sanitation Capital Projects		<del></del>	Water Capital Projects
Stormwater Capital Projects	1,279,979	1,279,979	Central Garage
Water	11,251,650	(297,310)	
Sewer	12,410,149	(2,608,893)	Stormwater Capital Projects
Public Transportation	12,384,634	3,931,924	Community Develop. Block Grants
Sanitation	4,606,113	(625,672)	Emmergency Comm. Capital Projects
<b>Business Loan Program</b>	100,000	50,000	Central Stores
Stormwater	1,330,680	(5,900)	Business Loan Program
Central Garage	1,853,070	226,522	Sanitation Capital Projects
<b>Central Stores</b>	190,427	(1,833)	
<b>Total All Funds</b>	\$294,919,014	\$25,085,826	Sewer Capital Projects

### **GENERAL FUND REVENUES**

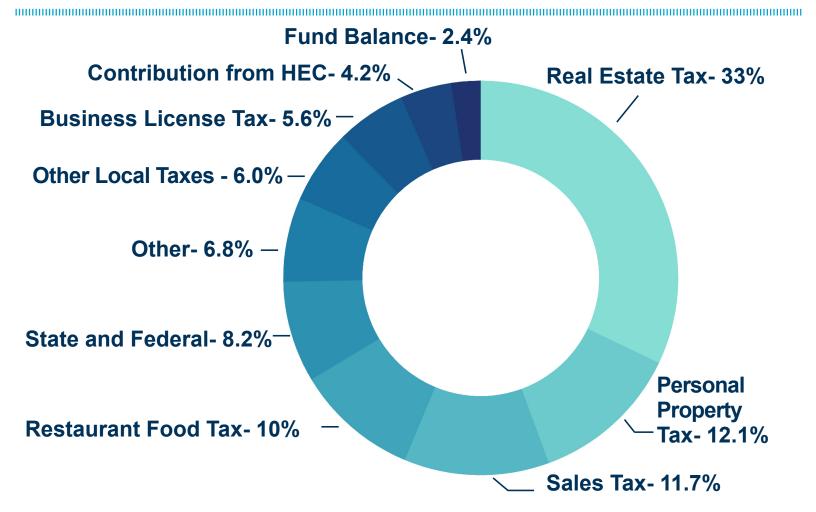
The General Fund revenues are the different taxes, fees, and other sources of money that come in to the city.

The largest source of funding for the General Fund is real estate tax, which makes up 33% of the fund's revenue.

Other significant General Fund funding sources are sales tax and restaurant tax, which combined are 21.7% of revenue.

The fund balance -- considered the city's "savings account"-- is sometimes used to pay for one time capital expenditures.

REVENUE SOURCE	FY22 ADOPTED BUDGET	INCREASE (DECREASE)
Real Estate Tax	\$41,370,400	\$3,329,200
Personal Property Tax	15,197,200	1,696,300
Sales Tax	14,677,400	1,234,600
Restaurant Food Tax	12,483,800	(460,800)
Business License Tax	6,971,700	784,100
Other Local Taxes	7,459,900	(889,900)
Contribution from HEC	5,200,000	(1,500,000)
State and Federal	10,242,549	(188,384)
Other	8,576,100	(227,297)
Fund Balance	3,024,145	3,024,145
Total General Fu	nds \$125,203,194	6,801,964



#### GENERAL FUND EXPENDITURES

The General Fund expenditures are the funds from which the departments expend money to provide quality services to residents on a daily basis. Of the city's adopted budget, most of the big spending decisions occur within the General Fund. This fund is also where the city has the most discretion.

GENERAL FUND	FY22 ADOPTED BUDGET	INCREASE (DECREASE)	0 10 20 30 40 (Millions)
Government Administration	\$6,981,913	\$465,267	Transfers - Education
<b>Public Safety</b>	27,700,536	1,239,877	Public Safety
Public Works	10,694,113	484,815	
Health and Welfare	1,364,792	(167,981)	Public Works
Parks, Recreation and Cultural	6,410,691	170,847	Rockingham County Joint Operations
Community Development	1,737,393	(3,690)	Debt Service - Education
Joint Operations (w/Rockingham County	9,690,900	592,850	Debt Service - General  Government Administration
Debt Service - General	7,455,159	486,029	Parks, Recreation, and Cultural
Debt Service - Education	10,778,494	2,030,539	Transfers - Other
Transfers - Others	3,557,977	634,194	Other
Transfers - Education	36,008,259		Community Development
Other	2,822,967	869,217	
Total General Fund	\$125,203,194		Health and Welfare

#### WHERE DO YOUR TAX DOLLARS AND FEE PAYMENTS GO?

The City's General Fund revenue is diversified. More than half of the City's revenue is generated by taxes such as real estate, sales, and restaurant food. User fees for services are another key source of funding, including charges for refuse collection and stormwater management. The dollar graphic below demonstrates how many cents of each dollar received by the City's General Fund is used to support the many services received by residents and businesses.

#### ADOPTED TAX & FEE RATES

#### **Real Estate Tax**

90¢ per \$100 of assessed value

#### Personal Property \$3.50 per \$100 Tax (vehicles)

of assessed value

#### Personal Property \$2.12 per \$100 of Tax (other)

assessed value

#### **Restaurant Food** (meals) Tax

7%

#### **Transient** Occupancy (lodging) Tax

7%

## **Motor Vehicle**

\$40 per passenger vehicle per year

## **License Tax**

#### Cigarette Tax

35¢ per pack

#### **Admissions Tax**

5%

#### **Sanitation Fee**

#### Refuse **Collection Fee**

\$13 per month

#### **Solid Waste Management Fee**

\$11 per month

## Stormwater Fee

\$6 per 500 square feet of impervious area

#### PUTTING THAT DOLLAR TO WORK



**Public Safety** 22 cents

**Education** 37 cents (includes debt service)

**Public Works - 9 cents** 

Joint Services - 8 cents

City Debt - 6 cents

**General Government - 6 cents** 

Parks, Recreation & Cultural - 5 cents

Transfers - 3 cents

Other - 2 cents

**Community Development - 1 cent** 

Health and Welfare - 1 cent

### CAPITAL IMPROVEMENT PROJECTS

Planning for capital equipment and improvements is a matter of prudent fiscal management. The City Council recently approved the 2022-2026 Capital Improvement Plan. The plan prioritizes capital improvement needs over the next five years. During each budget cycle the City reviews maintenance, replacement, and repair needs in the Capital Improvement Plan and selects projects to incorporate into the budget based on priority and availability of funds. The 2021-22 adopted budget includes \$13.3 million in capital project funding.

## KIDS' CASTLE AT PURCELL PARK - \$300,000



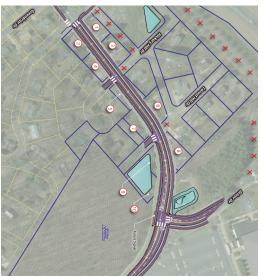
## CONTINUATION OF PUBLIC UTILITIES EASTERN RAW WATER LINE



\$805,000

The project will consist of a river intake, two pump stations and some 90,000 linear feet of pipeline from the South Fork Shenandoah River.

# JOINT PROJECT REALIGNMENT OF UNIVERSITY BOULEVARD



\$8.7 Million

This is a joint project with VDOT and JMU. Engineering for this project will take place through 2023. Construction is planned to begin in 2025.

# NEW TRANSIT VEHICLES & INTELLIGENT TRANSPORTATION SYSTEM



\$5.5 Million

Eight new transit buses will be purchased for HDPT for \$4 million, plus new technology to support the service, costing \$1.5 million.

## FINANCIAL REPORTING RECOGNITION





In 2020, the city was rated Aa2 from Moody's and AA from Standard & Poor's rating agencies. The ratings represent the strength of the city's credit and thus the safety of investing in city bonds. The city's top bond ratings reflect the sound financial management of the city and allow the city to borrow money from investors at low interest rates.



The Government Finance Officers Association of the United States and Canada awarded a certificate of achievement for excellence in financial reporting to the city for its Comprehensive Annual Financial Report (CAFR). The city has received this for the 25th consecutive year. This certificate is the highest form of recognition in this area of government.

#### ANNUAL BUDGET CALENDAR - NOV. 2020 TO JULY 2021

#### **November December February** January Outside agency Meetings with Departments requests are due Internal budget directors take place submit budget and preliminary discussions begin and projections requests for review budget projections are updated are made May July 1 March **April** Proposed budget Public hearing for is presented to City City Manager real estate tax rate Council and public Newly adopted prepares proposed budget begins Second reading is budget **Budget public** held and the hearing budget is adopted

### HARRISONBURG CITY COUNCIL & STAFF

**Mayor Deanna Reed** 

Deanna.Reed@HarrisonburgVA.gov

**Vice Mayor Sal Romero** 

Sal.Romero@HarrisonburgVA.Gov

**Council Member Laura Dent** 

Laura.Dent@HarrisonburgVA.gov

**Council Member George Hirschmann** 

George.Hirschmann@HarrisonburgVA.gov

Council Member Christopher Jones

Christopher.Jones@HarrisonburgVA.gov

City Manager Eric D. Campbell

City Hall, 409 S. Main St.

540-432-7701

**Finance Director Larry Propst** 

City Hall, 409 S. Main St. 540-432-7702